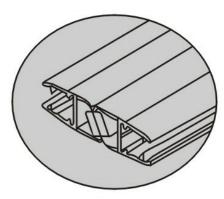


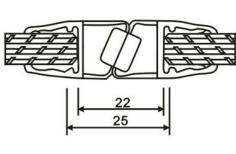
Available for 4mm - 6mm Glass Available for 7mm - 9mm Glass



4mm - 6mm thick glass

Part number: PS 8m - 6





7 - 9mm thick glass

Part number: PS 8m - 8

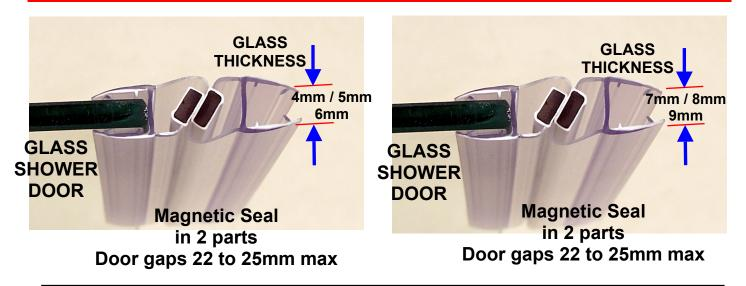
Cut to size with hacksaw

2m in length

PS-8M

Important: Measure the thickness of your glass door plus the gap between your shower door / screen and the bath to ensure this seal will fit.

Please do not assume that it will fit - Measure your existing seal and check with pic below



Note. Byretech recommends that all black mould in the bathroom is removed prior to fitting its products.

